

SO-1063-9033/9034

RELAY SOCKET 10/25 AMP



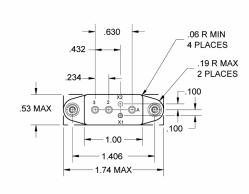
Basic socket series designation for:

Series JS, JC **SO-1063-9033** Series JSA, JCA **SO-1063-9034**

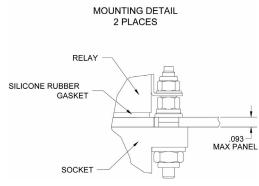
NOT qualified but designed to the standards and requirements of::

MIL-S-12883

SOCKET DRAWING

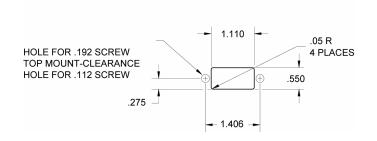


HARDWARE MOUNTING MOUNTING DETAIL



MOUNTING STUD NO 10-32 UNF-2A NO. 4-40 UNC-2A STAINLESS STEEL 2 PLACES 2 PLACES 2 PLACES 1.000 .093 MAX .29 1.07 .220 .68 .89 MAX 28 NO. 4-40 UNC-2A 2 PLACES

MOUNTING DIMENSIONS



GENERAL CHARACTERISTICS

1. Supplied with mounting hardware and No. 12 contacts and crimp for power terminals; No. 16 contacts and crimp for coil terminals.	
2. Standard tolerances	.xx ±.01; xxx ± .005
3. Shape optional	
4. Weight	.056 lbs. max
5. Temperature range	-70° C to +125° C

(714) 736-7598 • leachcorp.com • LINA.CustomerService@LeachCorp.com